

GENEVA CITY

SCHOOL SYSTEM SNAPSHOT: 2021 EDITION* 511 Panther Drive | Geneva, AL 36340 | (334) 684-1090

Superintendent Board Members Ronald L. Snell

Michael Booth, Ron Justice, Tonya Roney, Rev. Russell Clausell, Karen Simmons

\$1,256,137

Cost of One Month's Operation/General Fund



Number of Months Reserve Balance

By the Numbers

é	Schools ¹	3
¥1	Students/ADM ²	1,251
×	Free & Reduced Lunch Community Eligibility Program	
	Number of Route Buses ³ Buses 10 yrs. old or less Students Bused	100%
Ŵ	Full-Time Employees	
	Principals/ Assistant Principals Counselors	
	Librarians	-
	Other Certified Employees	
	Support Personnel	50

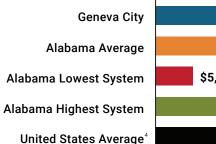
¹ Schools with enrollment, including Alternative and Career Technical Education

² Average Daily Membership

 $^{\rm 3}$ Data collected in FY19 and used for FY21 funding

⁴ 2019-2020 NEA Rankings of the States

Total Per-Pupil Expenditures (PPE)





Per-Pupil Revenue Sources

Geneva City Revenue Sources State \$7,074 Alabama Average \$6.482 Local \$2,042 Alabama Average \$3,269 Federal \$1,070 Alabama Average \$1,235 ** Total \$10,186 Alabama Average \$10,986 46 101 95 STATE LOCAL **FEDERAL** RANK RANK RANK OVERALL SYSTEM RANK 104 ** Total Revenue Among 137 School Systems

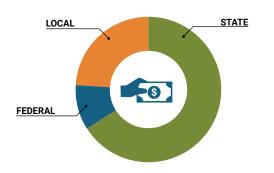
School System Revenue

How was your school system funded?¹

Salaries

Non-Personnel Operations

Benefits





School System Spending

How did your school system spend state & local dollars?¹

STATE

LOCAL

Salaries

Benefits

Non-Personnel

Operations

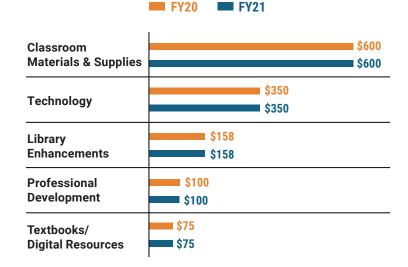
Only 5% of state funding is available for non-personnel expenditures⁴

	STATE SPENDING ^{2,3}	LOCAL SPENDING ²
Salaries	\$5,708,971	\$689,204
Benefits	\$2,303,593	\$200,856
Non-Personnel Operations	\$388,597	\$2,203,413
TOTAL	\$8,401,161	\$3,093,473

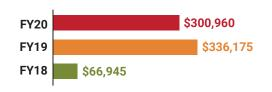
² Does not include debt service or capital outla ³ Includes 10-mill match

⁴ Such as utilities, operations & maintenance, etc.









⁵ These one-time supplemental funds may be used for repairs and deferred maintenance, classroom instructional supplies, insurance for facilities, transportation, technology and school safety measures.

System Debt

TOTAL DEBT⁶ \$10,470,118

DEBT PER STUDENT \$8,367

⁶ The debt totals in system audit reports may differ due to audit adjustments.

43 South Jackson Street Montgomery, Alabama 36104

1-800-562-0601 | AlabamaSchoolBoards.org

У @AlaSchoolBoards 🛛 f Facebook.com/AlabamaSchoolBoards



Sally Smith, J.D. Executive Director

Lissa Tucker, J.D. Director of Government Relations